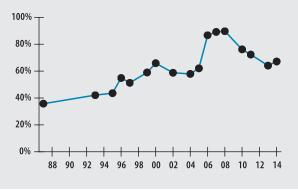
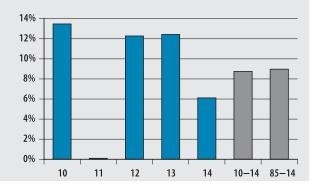
Brockton*

15 Christy's Drive Suite 2 Brockton, MA 02301-1813 Phone 508-580-7847 Fax 508-559-0559 **Board Members** William R. Farmer (Chairperson), Heidi A. Chuckran, Edward P. Mack, Matthew J. McLaughlin, William E. Parlow Board Administrator Harold P. Hanna, Jr. Board Meeting Usually a day in last week of the month

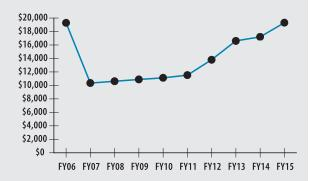
FUNDED RATIO (1987-2014)



INVESTMENT RETURN (2010-2014, 5 YEAR AND 30 YEAR AVERAGES)







INVESTMENT RETURN HISTORY*

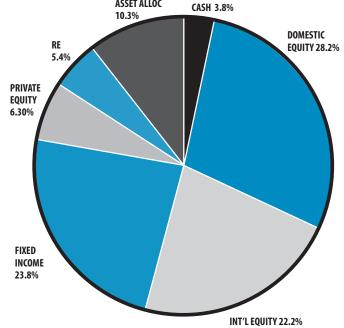
<u>30 years 2014</u>	<mark>29 years 2013</mark>	<u>28 years 2012</u>
8.96%	9.06%	8.94%
<u>10 years 2014</u>	<u>10 years 2013</u>	<u>10 years 2012</u>
5.63%	6.39%	7.54%
<u>5 years 2014</u>	<u>5 years 2013</u>	<u>5 years 2012</u>
8.75%	12.12%	2.20%

*PERAC's Investment Report did not include investment performance for Brockton due to that board's failure to timely file its accounting information. The investment performance noted herein is based on an initial review of data subsequently submitted. Consequently, in the event further review warrants PERAC may revise this number accordingly.

ACTUARIAL

Funded Ratio		67.2%
Date of Last Valuation		01/14
► Actuary		Buck Consultants
Assumed Rate of Return		8.00%
Funding Schedule		4.5% Increasing
Year Fully Funded		2032
Unfunded Liability		\$173.8 M
 Total Pension Appropriation (Fiscal 2015) 		\$19.3 M
	ACTIVE	RETIRED
Number of Members	1,730	1,261
Total Payroll/Benefit	\$73.8 M	\$36.6 M
Average Salary/Benefit	\$42,600	\$29,000
► Average Age	47	NA
 Average Service 	11.6 years	NA





EARNED INCOME OF DISABILITY RETIREES (2013)

 Number of Disability Retirees Number Who Reported Earnings Number of Excess Earners Total Amount of Refund Due 	147 37 1 \$935.67
▶ 2014 Return	6.12%
▶ 2014 Market Value	\$371.6 M
▶ 2010-2014 (Annualized)	8.75%