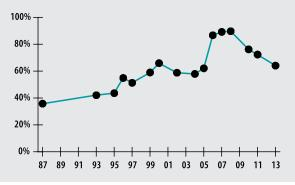
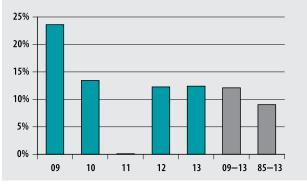
Brockton

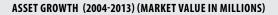
15 Christy's Drive Suite 2 Brockton, MA 02301-1813 Phone 508-580-7847 Fax 508-559-0559 **Board Members** William R. Farmer (Chairperson), Heidi A. Chuckran, Edward P. Mack, Matthew J. McLaughlin, William E. Parlow Board Administrator Harold P. Hanna, Jr. Board Meeting Usually a day in last week of the month

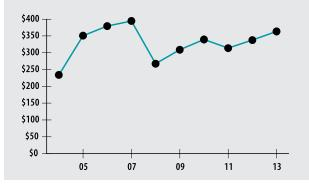
FUNDED RATIO (1987-2013)



INVESTMENT RETURN (2009-2013, 5 YEAR AND 29 YEAR AVERAGES)







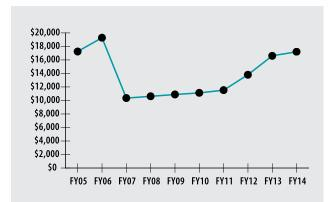
INVESTMENT RETURN HISTORY

<u>29 years 2013</u>	<u>28 years 2012</u>	<mark>27 years 2011</mark>
9.06%	8.94%	8.82%
<u>10 years 2013</u>	<u>10 years 2012</u>	<u>10 years 2011</u>
6.39%	7.54%	5.09%
<u>5 years 2013</u>	<u>5 years 2012</u>	<u>5 years 2011</u>
12.12%	2.20%	1.22%

ACTUARIAL

Funded Ratio		64.1%
Date of Last Valuation		01/13
Actuary		Buck Consultants
 Assumed Rate of Return 		8.00%
Funding Schedule		4.5% Increasing
Year Fully Funded		2033
Unfunded Liability		\$186.1 M
 Total Pension Appropriation (Fiscal 2014) 		\$17.2 M
	ACTIVE	RETIRED
Number of Members	1,692	1,262
Total Payroll/Benefit	\$76.4 M	\$35.5 M
Average Salary/Benefit	\$45,100	\$28,100
► Average Age	NA	74
Average Service	NA	NA

10-YEAR HISTORY OF APPROPRIATIONS (IN THOUSANDS)



EARNED INCOME OF DISABILITY RETIREES (2012)

► Number of Disability Retirees	194
Number Who Reported Earnings	29
Number of Excess Earners	1
Total Amount of Refund Due	\$469

▶ 2013 Return	12.42%
▶ 2013 Market Value	\$363.5 M
▶ 2009-2013 (Annualized)	12.12%
▶ 1985-2013 (Annualized)	9.06 %